# **Factors Influencing Bird Mortality Caused by Power Lines** within Special Protected Areas and undertaken Conservation Efforts

#### Dimitar A. Demerdzhiev

5 Leonardo da Vinchi str., 4000 Plovdiv, Bulgaria; E-mails: dimitar.demerdzhiev@bspb.org, d\_demerdzhiev@abv.bg, www.bspb.org, www.saveraptors.org

Abstract: Electrocution and wire collision have various degrees of negative impact on different groups of birds. In this study, 25 power supply lines with a length of 204.1 km were inspected in the Special Protected Areas (SPAs). The total number of the inspected power poles of various types was 2116. A total of 297 victims of 46 different taxa, including 11 orders were identified. The victims of electrocution accounted for 69.02 % of all registered deaths. The species that died most often from electrocution belonged to the order Ciconiiformes (27%) and the family Corvidae (29%). The species of highest mortality rate due to electrocution were: White Stork (24.39%), Common Buzzard (12.68%), Hooded Crow (9.76%), and Magpie (8.29%). The species that most often fell victims to collisions with wires were: White Stork (21.7%), Common Buzzard, and Starling with 7.6% each. The highest number of victims was found in flat relief, an average of  $3.33 \pm 6.34$ , followed by the elevated (slanted) relief,  $2.05 \pm 4.43$ . The highest electrocution killing rate was recorded in open grassland habitats, including pastures and abandoned land (KR = 0.11). The highest number of victims, an average of  $3.29 \pm 8.75$ , was established during migration.

Key words: Electrocution, collision, power lines, bird mortality, conservation

# Introduction

The usual way to provide power to end consumers in Bulgaria is through overhead power lines. These lines are located in various natural habitats, and, combined with the dangerous construction of power poles with different types of insulation, may sometimes pose considerable threat to birds' life. Contemporary studies carried out in different countries show that mortality of birds caused by risky power supply networks is among the global problems leading to biological diversity loss (MARKUS 1972, HAAS 1980, Ledger, Annegarn 1981, Ferrer, Hiraldo 1991, FERRER et al. 1991, BAYLE 1999, GUYONNE et al. 1999a, 2001, Arhipov 2000, Janss 2000, Kruger, VAN ROOYEN 2000, VAN ROOYEN 2000, ADAMEC 2004, KARYAKIN et al. 2005, KARYAKIN, BARABASHIN 2005, MASTINA 2005, MEDZHIDOV et al. 2005, PESTOV 2005, RUBOLINI et al. 2005, KARIAKIN, NOVIKOVA 2006, CARTRON *et al.* 2006, LEHMAN *et al.* 2007, HARNESS 1998, 2000, HARNESS *et al.* 2008).

There are two main aspects of the negative impact of power supply lines on birds:

1) electrocution – upon perching or flying off a pole, a bird can cause short circuit as its body might bridge the wires and the earthing section of the pole. The risk of such short circuits increases in humid and rainy weather. Birds have semi-liquid faeces and when defecating while perched on a pole they can cause a voltaic arc;

2) collision with wires – birds in flight might collide with wires as they are difficult to notice, especially in poor weather conditions of low visibility.

Various studies show the negative impact at population level on some species, *e.g.* the Spanish

Imperial Eagle (Aquila adalberti Brehm, 1861) (FERRER et al. 1991), the Eagle Owl (Bubo bubo Linnaeus, 1771) (SERGIO et al. 2004) and some of Galliformes (BEVANGER 1995). There are certain data indicating that the increased mortality and reduced abundance of Steppe Eagle (Aquila nipalensis Hodgson, 1833) in Kazakhstan are due to the risky power supply network (MOSEIKIN 2003). Electrocution is considered to be the main cause of the decline in the population of Bonelli's Eagle (Aquila fasciata Vieillot, 1822) in Spain and France (REAL et al. 1996, REAL, MANÕSA 1997), and of Eurasian Eagle Owl in France (BAYLE 1999) and Italy (RUBOLINI et al. 2001). The European Union's action plan for the Bonelli's Eagle identified the reduction of electrocution mortality as a critical measure, being crucial for the survival of the species (ARROYO et al. 1998). In the Russian Federation, the annual bird mortality caused by electrocution was estimated at 10 million birds belonging to 100 species (MATSYNA, MATSYNA 2011).

The studies carried out so far have made it clear that the better part of the power supply network in Bulgaria is a threat to birds. The 20 kV long-distance power lines proved to be the most risky (STOYCHEV, KARAFEIZOV 2004, DEMERDZHIEV et al. 2009), being at the same time the most widely used (over 45 000 km). The first systematic study on the mortality in birds as a result of the risky 20 kV power supply network was carried out in 2004 (DEMERDZHIEV et al. 2009). The results showed that a great number of birds of various groups are killed every year because of the risky power supply network and the highest mortality rate is among the orders Ciconiiformes, Accipitriformes, Falconiformes, Passeriformes and the family Corvidae that was studied separately from the rest of the species of the Passeriformes order.

The present study aims at studying the impact of the 20 kV power supply network as a factor related to the increased mortality of birds at sites within Special Protected Areas (SPAs), including Sakar (BG0002021), Zapadna Strandzha (BG0002066), Kamensky Bair (BG0002059), Sinite Kamany-Grebenetz (BG0002058), Derventski Heights (BG0002026) and adjacent areas. In addition, the effect of the insulated electric poles on bird mortality has been evaluated.

# **Material and Methods**

## Study areas

The Sakar SPA is a low-mountain area of Sakar Mountains with rounded hilltops and comparatively

open river valleys of the Maritsa and Tundzha River tributaries, close to the state border with Turkey (Fig. 1). The terrain altitude ranges between 50 and 856 m. The lower parts of the Sakar territory are occupied by farmland that has replaced forests of Downy Oak (Ouercus pubescens Willd.) and Virgilian oak (Quercus virgiliana Ten.). Dispersed xerothermal grass associations, dominated by Dichantium (Dichantium ischaemum L.), Bulbous bluegrass (Poa *bulbosa* L.), etc., and more rarely, meso-xerothermal vegetation (BONDEV 1991), occupy about 15% of the area. The neighbouring Derventski Heights SPA is a low-mountain hilly area with a mosaic of different habitats, located to the east of the Tundzha River. The state border between Bulgaria and Turkey passes along the main ridge of the area. The altitude of the hills is between 120 and 550 m. a.s.l. About 20% of the territory of the Derventski Heights is covered by mixed deciduous forests of oak, most often Turkey oak (Ouercus cerris L.) and Hungarian oak (Ouercus frainetto Ten.), at some places mixed with Oriental hornbeam (Carpinus orientalis L.) and Mediterranean elements. The Zapadna Strandzha SPA is located in southeastern Bulgaria. It covers the western parts of the Strandzha Mountains. Its territory includes several types of habitats, the biggest area being occupied by farmland, pastures and shrubs. The area of Sinite kamani-Grebentz SPA is located in the Sliven Mountain, which is part of the main Balkan Mountain chain. Kamenski Bair SPA is located in southern Bulgaria, southwest of the town of Sliven, in the grounds of the village bearing the same name. The main habitats are open areas of farmland (arable and abandoned), pastures and shrub associations.

## Ornithological significance of the studied SPAs

The area of Sakar currently supports 220 bird species (STOYCHEV et al. 2008), 91 of which are listed in the Red Data Book of Bulgaria (GOLEMANSKI 2011). Of the birds occurring there, 96 species are of European conservationconcern(SPEC)(BIRDLIFEINTERNATIONAL 2004), 11 of them being listed in category SPEC 1 as globally threatened, 23 in SPEC 2, and 62 in SPEC 3 as species threatened in Europe. The Sakar supports the biggest parts of the Bulgarian populations of Imperial Eagle (Aquila heliaca Savigny, 1809), Lesser Spotted Eagle (Aquila pomarina Brehm, 1831), Booted Eagle (Aquila pennata Gmelin, 1788), Black Kite (Milvus migrans Boddaert, 1783), and Long-legged Buzzard (Buteo rufinus Cretzschmar, 1829). Sakar is one of the most important sites in Europe for the Imperial Eagle with the ten nests of the species there (DEMERDZHIEV 2011).

The Zapadna Strandzha supports 112 bird

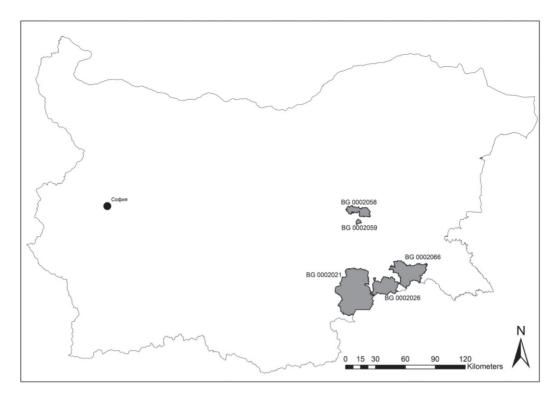


Fig. 1. Studied Special Protected Areas

species, 34 of which are listed in the Red Data Book of Bulgaria (GOLEMANSKI 2011). Of the birds occurring there, 53 species are of European conservation concern (SPEC) (BIRDLIFE INTERNATIONAL 2004), 4 of them being listed in category SPEC 1 as globally threatened, 16 in SPEC 2 and 33 in SPEC 3 as species threatened in Europe. Zapadna Strandzha is an area of global importance for the globally threatened Imperial Eagle that breeds in this SPA (DEMERDZHIEV 2011).

The region of Derventski Heights supports 120 bird species (KOSTADINOVA, GRAMATIKOV 2007). Of the birds occurring there, 59 species are of European conservation concern (SPEC) (BIRDLIFE INTERNATIONAL 2004), 2 of them being listed in category SPEC 1 as globally threatened, 17 in SPEC 2, and 40 in SPEC 3 as species threatened in Europe. The globally threatened Imperial Eagle breeds in the Derventski Heights as well.

The area of Sinite Kamani, Stidovska Mountain and Grebenets Ridge supports 170 bird species. The area includes some very valuable breeding and foraging habitats for certain threatened diurnal birds of prey, such as the Imperial Eagle, Saker Falcon (*Falco cherrug* Gray, 1834), and Long-legged Buzzard. Sinite Kamani-Grebenets is of global importance for the Imperial Eagle both as breeding and temporary settlement area for concentration of young and immature birds (DEMERDZHIEV 2011). This is also one of Bulgaria's most important areas for the Saker Falcon. Kamenski Bair, despite its small territory, supports 142 bird species. Kamenski Bair is of global importance as one of the most significant temporary settlement areas in the country, which is used as a hunting ground by the globally threatened Imperial Eagle. One Imperial Eagle pair has been breeding in the area since 2007 (DEMERDZHIEV 2011).

#### **General information**

Several types of power supply facilities (hereinafter referred to as 'poles'), defined on the basis of various combinations of the support structure (pole) and the number of insulators located on them, can be found in the studied SPAs. The main types of poles include (Fig. 2):

1. Type 1 – metal poles of 3 side-fixed insulators, parallel to wires;

2. Type 2 – concrete poles of 3 upward fixed insulators;

3. Type 3 – metal poles of 3-6 insulators mounted on 2 support beams, insulators are downward fixed;

4. Type 4 – concrete poles of 3 downward fixed insulators;

5. Type 5 – metal poles of 3 upward fixed insulators;

6. Type 6 – metal poles of 9 upward-pointing insulators (shifting towers)

For the purpose of this study, 25 representative inter-village power lines with a total length of 204.1 km were selected, which crossed all main types of

habitats and consisted of various pole configurations. The surveyed powerlines within the studied SPAs were distributed as follows: Sakar SPA – 7 powerlines (75.4 km); Derventski Heights SPA – 3 powerlines (33.4 km); Zapadna Strandzha SPA – 7 powerlines (71 km); Sinite Kamani-Grebenets SPA – 6 powerlines (13 km); and Kamenski Bair SPA – 2 powerlines (11.3 km).

The main habitat types in the studied areas are:

1. Arable lands (AL) – agricultural lands, sown with various cultures (wheat, oats, sunflower, maize, and others). These lands are actively used by people for various crops and birds use them as foraging grounds, especially during the migration period;

2. Grasslands (G) – these include all abandoned farm lands that are no longer cultivated, all pastures, meadows and areas of single trees or tufts and bushes, and of varying coverage area. Those areas are used by birds round the year as feeding, resting, nesting and winter grounds.

3. Vineyards (V) – traditional extensive vineyards. These are specific habitats convenient for meeting all the needs of birds almost throughout the year.

4. Forests (F) – territories of various types of forest vegetation. This habitat is used by birds throughout the year as a place for nesting and chicks rearing, overwintering, feeding, etc.

The relief is assessed by sight using two categories: flat and elevated (slanted).

Data on the victims found are categorised in three seasons: reproductive (May through August), migration (September, October, November, March, April) and winter (December through February).

The birds, according to their size, were divided in five groups: group A (body length of 14-25 cm; includes various Passeriformes), group B (body length of 27-35 cm and wing-span of 46-75 cm; includes small raptors, Coraciiformes, Columbiformes), group C (body length of 46-64 cm and wing span of 120-150 cm; includes medium diurnal raptors and species of the Corvidae family), group D (body length of 65-110 cm and wing span of 160-200 cm; includes medium to large eagles and storks), and group E (body length of 120-150 cm and wing span of 220 cm; includes swans).

# Field study

The study was carried out in two periods. The first period lasted from September 2004 to December 2004 (DEMERDZHIEV *et al.* 2009), and the second from February 2008 to January 2010. To evaluate the efficiency of the insulators, 535 insulated poles

were inspected again once a month during the period September - November 2012. Inspections were carried out once a month by walking along the power lines. The period between the inspections was no less than 20 days and no more than 30 days. The inspections were performed by the transect method (BIBBY et al. 1999) counting the remains of victims within an area of 20 m on either side of each power supply line. The following specifics of each power pole were considered: GPS coordinates (GPSMAP 60Cx), type of pole, individual pole code (every pole has a digit number on it), habitats within a radius of 50 m around the pole, and relief. On finding a victim, the following data were entered in a standard field form: name of the line, individual pole number, species, age, gender of the bird (when determined), the number of the victims, condition of the victims (fresh carcass, mummified carcass, feathers and bones, only feathers or only bones bearing traces of singes or burns), distance and position of the victim to the pole and wires, type of habitat and relief. The victims were recognised by using comparative material (feathers, bones). Following the entry in the form, the victim was taken away from the line in order to avoid re-counting during the next inspection. All victims within a radius of 5 m around the pole were considered electrocuted, while birds found under the wires were considered victims of collision (DEMERDZHIEV et al. 2009).

## Data analysis

The data were processed using Microsoft Office 2007, Statistica 7.0. The calculation of the number of electrocuted birds was performed by introducing a Killing Rate index (KR) calculated by dividing the number of all victims of a certain type of power pole by the total number of power poles of the relevant type.

KR (pole)

number of poles (n)

The value obtained (KR) is per pole and varies from 0 to 1 and the higher it is, the higher the danger of this type of pole is for the birds.

Calculation of the number of birds dead owing to collision was also performed by introducing a Killing Rate index calculated by dividing the number of all collision victims by the length of the power lines (km). The value obtained (KR) is per kilometer of power line. number of victims (n)

KR (km powerline)

#### Km powerlines

Initially, the data were analysed for normality of distribution through the Shapiro-Wilk test (SHAPIRO et al. 1968). Where the data were not normally distributed, they were transformed through logarithm of the function  $\log (x + 1)$  to achieve a distribution close to the normal one (FOWLER, COHEN 1992). The results were considered significant at p < 0.05 [a = 5%]. In order to establish the impact of various factors on the killing rate, a one-way ANOVA analysis was used, where the group variable was the order to which the victim belonged. In order significant correlation between testing variables and different groups of birds was used. The analysis did not include power poles of Type 4 as they were nonrepresentative in this study. The species of the family Corvidae were separated from the Passeriformes due to their specific ecology and ethology.

# Results

# Species and mortality causes (electrocution, collision with power lines)

The survey established 297 victims of 46 different taxa, including 11 orders (Table 1), (Fig. 3).

The number of the victims taken by scavengers was neglected. Supposedly, a significant number of victims was not registered during the study as their carcasses had been carried off by jackals (*Canis aureus* Linnaeus, 1758) and foxes (*Vulpes vulpes* Linnaeus, 1758), which are of great abundance and density in the studied areas. Probably, the actual mortality rate was significantly underestimated, being, in fact, manifold higher (FERRER *et al.* 1991, GUYONNE *et al.* 1999a, b, 2001). Due to their small size, Passeriformes birds are often eaten by carnivores and usually only body parts, beaks, flight feathers of raptors, storks and corvids are found (DEMERDZHIEV *et al.* 2009). Thus, the number of registered song-birds was probably underestimated.

The electrocution victims accounted for 69.02 % of all registered deaths (n = 297) along the




Fig. 2. Surveyed Different 20 kV pole configurations

## Table 1. Species of victims of the studied powerlines

Ν	Species	Electrocution	Collission	
1	Greylag Goose (Anser anser Linnaeus, 1758)	1	-	
2	Mute Swan (Cygnus olor Gmelin, 1789)	1	1	
3	White Stork (Ciconia ciconia Linnaeus, 1758)	50	20	
4	Black Stork (Ciconia nigra Linnaeus, 1758)	4	5	
5	Great White Heron (Egretta alba Linnaeus, 1758)	1	-	
6	Northern Goshawk (Accipiter gentilis Linnaeus, 1758)	3	1	
7	Sparrowhawk (Accipiter nisus Linnaeus, 1758)	1	1	
8	Common Buzzard (Buteo buteo Linnaeus, 1758)	26	7	
9	Long-legged Buzzard (Buteo rufinus Cretzchmar, 1827)	1	1	
10	Short-toed Snake Eagle (Circaetus gallicus Gmelin, 1788)	2	-	
11	Imperial Eagle (Aquila heliaca Savigny, 1809)	5	-	
12	Golden Eagle (Aquila chrysaetos Gmelin, 1788)	1	-	
13	Common Kestrel (Falco tinnunculus Linnaeus, 1758)	8	-	
14	Roller (Coracias garrulus Linnaeus, 1758)	7	-	
15	Hoopoe (Upupa epops Linnaeus, 1758)	1	-	
16	European Bee-eater (Merops apiaster Linnaeus, 1758)	1	1	
17	Common Wood Pigeon (Columba palumbus Linnaeus, 1758)	1	-	
18	Turtle Dove (Streptopelia turtur Linnaeus, 1758)	1	1	
19	Common Moorhen (Gallinula chloropus Linnaeus, 1758)	-	2	
20	Spotted Crake (Porzana porzana Linnaeus, 1766)	-	1	
21	Grey Partridge (Perdix perdix Linnaeus, 1758)	-	1	
22	Common Pheasant (Phasianus colchicus Linnaeus, 1758)	-	1	
23	Chukar (Alectoris chukar Gray, 1830)	-	1	
24	Long-eared Owl (Asio otus Linnaeus, 1758)	-	1	
25	Syrian Woodpecker Dendrocopos syriacus (Hemprich, Ehrenberg, 1833)	-	1	
26	Common Raven (Corvus corax Linnaeus, 1758)	11	6	
27	Hooded Crow (Corvus cornix Linnaeus, 1758)	20	5	
28	Rook (Corvus frugilegus Linnaeus, 1758)	4	-	
29	Western Jackdaw (Corvus monedula Linnaeus, 1758)	2	1	
30	Eurasian Magpie (Pica pica Linnaeus, 1758)	17	2	
31	Eurasian Jay (Garrulus glandarius Linnaeus, 1758)	1	1	
32	Famile (Corvidae Vigors, 1825)	2	-	
33	Common Starling (Sturnus vulgaris Linnaeus, 1758)	21	7	
34	Great Reed Warbler (Acrocephalus arundinaceus Linnaeus, 1758)	-	3	
35	Crested Lark (Galerida cristata Linnaeus, 1758)	-	1	
36	Calandra Lark (Melanocorypha calandra Linnaeus, 1766)	2	4	
37	Eurasian Skylark ( <i>Alauda arvensis</i> Linnaeus, 1758)	-	2	
38	Meadow Pipit (Anthus pratensis Linnaeus, 1758)	-	1	
39	Common Linnet ( <i>Carduelis cannabina</i> Linnaeus, 1758)	-	1	
40	Goldfinch (Carduelis carduelis Linnaeus, 1758)	-	1	
41	Corn Bunting (Miliaria calandra Linnaeus, 1758)	-	1	
42	Red-backed Shrike ( <i>Lanius collurio</i> Linnaeus, 1758)	_	1	
43	Blackbird ( <i>Turdus merula</i> Linnaeus, 1758)	3	1	
44	Barn Swallow ( <i>Hirundo rustica</i> Linnaeus, 1758)	_	2	
45	Spanish Sparrow ( <i>Passer hispaniolensis</i> Temminck, 1820)	1	1	
46	Songbird (Passeri iden. Linnaeus, 1758)	6	5	
	TOTAL	205	92	

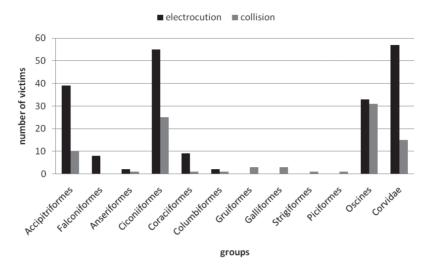


Fig. 3. Mortality caused by the hazardous power supply network with different bird groups

 Table 2. Killing rate established with the various types of power poles

Power Pole Type	Number of Poles	Number of Victims	KR
Type 1	341	65	0.19
Type 2	1447	116	0.08
Туре 3	130	5	0.04
Type 4	31	1	0.03
Type 5	135	12	0.09
Туре 6	32	6	0.19

studied power lines. The species that died most often from electrocution belong to the order Ciconiiformes (27%) and Corvidae family (29%). Both systematic groups accounted for 56% of the electrocuted birds. There was a considerable share of loss among diurnal raptors (Accipitriformes, Falconiformes) – 23%. A significant percentage of the electrocuted songbirds consisted of starlings which accounted for 10.24% of the deaths. The species of highest mortality rate due to electrocution were: White Stork (24.39%), Common Buzzard (12.68%), Hooded Crow (9.76%), and Magpie (8.29%).

Collision with wires accounted for 30.98% of the registered death cases (n = 92) along the 20 kV power supply network. The victims most often belonged to the suborder of the songbirds, which accounted for 34% of the collision death cases. They were followed by Ciconiiformes (27%) and corvids (17%). A relatively high percentage was shown in diurnal raptors (11%). This aspect of the problem related to the risky power supply network shows that collision affects a wider variety of birds. The species that most often fell victim to collisions with wires were White Stork (21.7%), Common Buzzard and Starling (with 7.6% each). The comparison of bird mortality caused by electrocution or collision showed statistically significant differences in the following groups: diurnal raptors ( $\chi^2 = 13.09$ , p < 0.001), Ciconiiformes ( $\chi^2 = 11.25$ , p < 0.001), Coraciiformes ( $\chi^2 = 6.4$ , p < 0.01), and Corvidae ( $\chi^2 = 24.5$ , p < 0.001). Comparison by species revealed that considerably more birds died from electrocution than from collision with wires, namely: White Stork ( $\chi^2 =$ 12.9, p < 0.001), Common Buzzard ( $\chi^2 = 10.9$ , p < 0.001), Common Kestrel ( $\chi^2 = 8$ , p < 0.01), Imperial Eagle ( $\chi^2 = 5$ , p < 0.05), Roller ( $\chi^2 = 7$ , p < 0.01), Hooded Crow ( $\chi^2 = 9$ , p < 0.01), Rook ( $\chi^2 = 4$ , p < 0.05), Magpie ( $\chi^2 = 11.8$ , p < 0.001), and Common Starling ( $\chi^2 = 7$ , p < 0.01).

#### Killing rate of power poles

The study considered six different types of power poles. It proved that the highest threat was posed by poles of Type 1 and Type 6 (Table 2).

The power poles of Type 2 and Type 5 also caused high bird mortality. Poles of Type 3 and Type 4 were relatively safe for birds and rarely caused electrocution. All victims were gathered under 144 of all 2116 studied poles. These 144 power poles, called 'killer poles', accounted for 6.8% of all power poles included in the study. The highest victim concentration was found under single poles (n = 111), 23 of the poles had 2 victims per pole, 4 poles had 3 victims per pole, and 2 poles had 5 victims per pole. In four instances, 4, 6, 7, and 9, the victims were found under a single pole.

#### Impact of different factors on bird mortality

The results of the analysis show statistically significant difference between different birds groups with the following factors: electrocution (F = 2.52, p =

Variable	SS Effect	df Effect	MS Effect	SS Error	df Error	MS Error	F	р
Electrocution	3.806	9	0.423	5.723	36	0.159	2.660	0.018
Collision	1.011	9	0.112	2.992	36	0.083	1.351	0.246
Type 1	1.275	9	0.142	3.715	36	0.103	1.373	0.237
Type 2	3.163	9	0.351	3.825	36	0.106	3.308	0.005
Туре 3	0.077	9	0.009	0.435	36	0.012	0.707	0.699
Type 5	0.297	9	0.033	0.833	36	0.023	1.425	0.214
Туре 6	0.112	9	0.012	0.417	36	0.012	1.074	0.405
Flat relief	0.918	9	0.102	4.478	34	0.132	0.775	0.640
Elevated relief	3.257	9	0.362	7.478	34	0.220	1.645	0.142
Arable lands	0.455	9	0.051	5.125	36	0.142	0.355	0.949
Vineyards	0.137	9	0.015	1.095	36	0.030	0.501	0.864
Grasslands	2.759	9	0.307	3.800	36	0.106	2.904	0.011
Forests	0.052	9	0.006	0.505	36	0.014	0.414	0.919
Breeding season	1.454	9	0.162	4.574	36	0.127	1.272	0.285
Migratory season	2.570	9	0.286	4.977	36	0.138	2.066	0.060
Wintering season	0.831	9	0.092	1.996	36	0.055	1.665	0.134

**Table 3.** Impact of different factors on bird mortality (ANOVA analysis. Values of p < 0.05 are significant)

0.02), pole Type 2 (F = 3.13, p = 0.007), and open grasslands (F = 2.78, p = 0.01) (Table 3).

## Impact of pole type

There is considerable correlation between mortality of diurnal raptors caused by electrocution and power pole Type 1 (p < 0.01), Type 2 (p < 0.01) and Type 3 (p < 0.001). In songbirds, considerable correlation is shown with power pole Type 1 (p < 0.001) and Type 2 (p < 0.001). Mortality in Ciconiiformes correlates considerably with Type 1 and Type 2 (p < 0.05). Species from the Corvidae family also show significant correlation in Type 1 (p < 0.001) and Type 2 (p < 0.001) electrocution.

# Impact of rielef

The relief, within which the victims of the power supply network were found, was divided into two categories: elevated and flat. The highest number of victims was found in flat relief (an average of  $3.33 \pm$ 6.34), followed by the elevated relief  $(2.05 \pm 4.43)$ . The victims of electrocution among the diurnal raptors show considerable correlation with regard to relief and it is most significantly demonstrated in the elevated relief (p < 0.001). In raptors, there is considerable correlation between the collision with wires and the flat relief (p < 0.01). The songbirds have a high electrocution killing rate, as well as collision killing rate (p < 0.001), in flat relief (p< 0.001). A significant correlation in killing rate caused by electrocution (p < 0.001) and collision (p< 0.01) is shown in the cases of elevated terrains.

In corvids, there is a significant correlation between electrocution and elevated terrain (p < 0.001) and flat terrain (p < 0.01). With regard to the collision with electric wires, the same species are most often killed both on elevated (p < 0.01) and flat (p < 0.05) relief. Coraciiformes show significant correlation between electrocution and elevated relief (p < 0.001). Storks also have significant correlation between electrocution and elevated relief (p < 0.05).

## Impact of habitat

The highest electrocution killing rate was recorded in open grassland habitats, including pastures and abandoned land (KR = 0.11). These were followed by vineyards (KR = 0.09), arable land (KR = 0.07) and forests (KR = 0.02). Wire collision kill birds most often in vineyards (KR = 0.49) and open grasslands (KR = 0.46), followed by arable land (KR = 0.33) and forests (KR = 0.15). In diurnal raptors a considerable correlation is shown between the electrocuted species and open grassland habitats (p < 0.01), forest (p < 0.05) and arable land (p < 0.05)0.05). The electrocution killing rate in songbirds correlates strongly with the following habitats: arable land (p < 0.001), open grassland (p < 0.001), and vineyards (p < 0.001). The correlation between wire collision and arable land and open grasslands is high in songbirds (p < 0.001). In Ciconiiformes, there is a significant correlation between the killing rate and habitat similar to electrocution and arable land (p < 0.05). The corvids died from electrocution mostly in open grassland habitats (p < 0.001), arable land (p < 0.001), and vineyards (p < 0.05). A considerable correlation was found between the wire collision of those species and their habitats in arable land (p < 0.01).

#### Impact of seasons

There is no statistically significant difference between the numbers of victims of the power supply network found during the various seasons. The highest number of victims was established during migration – an average of  $3.29 \pm 8.75$  for the period of this study. The second highest number of victims occured during the breeding season  $(2.13 \pm 3.61)$ and in winter  $(1.11 \pm 1.80)$ . The diurnal raptors died from electrocution considerably more often during their breeding and migration period (p < 0.01) than in winter. There is a significant correlation between wire collision and the migration period (p < 0.05). A very considerable statistical correlation is demonstrated between the number of the victims of electrocution/ collision among the songbirds throughout all seasons (p < 0.001). No statistically relevant correlation is established between the killing rate of Storks and the seasons. A correlation of very high significance is found between the electrocuted specimens and the breeding season of the family Corvidae (p < 0.001). A highly significant in this group is also the correlation between the electrocuted birds and migration period (p < 0.01). There is a considerable correlation between the number of the collision victims and the breeding and migration period (p < 0.05).

#### Impact of the bird size

The size of birds was found to be among the important mortality factors related to the contacts with the power supply network. The results after analysing the five studied groups according to the bird size show that bird size has no significant overall impact on electrocution probability (F = 1.33, p = 0.3) or wire collision (F = 1.67, p = 0.2). Nonetheless, in the collision victims there is a statistically significant difference between the birds from group B and those from group D (p = 0.02). The density of victims belonging to group B is 0.06/km while group D shows 0.12/km.

# Discussion

The large number of victims established in this study shows that the mortality of birds on contacting with the hazardous power supply network is a problem of considerable negative impact on the populations in a variety of species. The results obtained reveal that along the Bulgarian 20 kV power supply network a vast number of bird species get killed, with the better part of those species being protected by the Biological Diversity Act and some being considered threatened with extinction in Europe and/or worldwide by BirdLife International and the IUCN, as well as listed in Appendix I of the Birds Directive of the EU (Council Directive 79/409/EEC, dated 02 April 1979 on the conservation of wild birds). Both aspects of the problem: electrocution and wire collision have various degrees of negative impact on different groups of birds. This study confirms the findings of the initial studies carried out in Bulgaria (Demerdzhiev et al. 2009, Gerdzhikov, DEMERDZHIEV 2009), showing that 2/3 of the victims of the hazardous power supply network die of electrocution. Among the most seriously affected groups are the species of the family Corvidae, Ciconiiformes and diurnal raptors, which account for 77% of all victims. A number of studies reveal that the birds most affected by electrocution are corvids and diurnal raptors. In some parts of Spain, these systematic groups account for 80% - 96% of the electrocution victims (GUYONNE et al. 2001, MANOSA 2001). Similar results were obtained in southeastern France where diurnal raptors and corvids account for 85% of the electrocution victims (BAYLE 1999). The most numerous victims to electrocution in Europe include: Common Buzzard, Black Kite, Red Kite (Milvus milvus Linnaeus, 1758), and Common Kestrel (LEHMAN et al. 2007). In Mongolia, raptors account for more than 60% of all victims of electrocution, found under a total of 1427 inspected power poles (HARNESS et al. 2008). The Spanish Imperial Eagle and the Bonelli's Eagle are particularly affected by electrocution. Within a 16-year period (1989-2004), the transmission of electricity caused more than half (50.2%) of the non-natural deaths of Spanish Imperial Eagles (GONZÁLEZ et al. 2007). In Bulgaria, the main factor related to the mortality of Imperial Eagles is electrocution. The data gathered during a twenty years' study period show that 35% of immature eagles' deaths resulted from electrocution (Author's unpubl. data). The high mortality rate with the eagles' species is related to their ecology. They often use power poles for rest or as perches for hunting (DEMERDZHIEV et al. 2009). When perching on poles, birds sometimes touch the power pole and wire with parts of their bodies and get electrocuted (STOYCHEV, KARAFEIZOV 2004, DEMERDZHIEV et al. 2009). A considerable number of White Storks migrate through Sakar SPA and Zapadna Strandzha SPA. In these sites, throughout the breeding period, there are also flocks of hundreds of floaters (Author's

unpubl. data). The great number of dead storks is a result of their behavior, namely using power poles as a resting perch to avoid terrestrial predators at night. While perching on the poles to roost, especially when there are not enough poles and the flock is big, the birds often fight. This increases the risk of electrocution. Storks and big diurnal raptors sometimes get electrocuted while defecating since their semi-liquid feces provoke a voltaic arc. Electrocution with starlings occurs when their large flocks perch on wires near the power pole. When all birds in the flock simultaneously fly off, the wires sway and come in contact, thus killing the birds. Collision with wires is the most often reason for songbirds to get killed as they fly in flocks and cross the wire-span. When crossing the power lines, the flocks of songbirds are considered a single object and when it comes in contact with the wires, a voltaic arc can be formed. Thus, not all birds get killed but just some of them. The high number of storks killed by collision with wires is recorded mainly during the migration period when flocks of hundreds of storks cross the power supply lines. Strong wind and poor weather increase considerably the risk of collision (DEMERDZHIEV et al. 2009). Victims of collision are also some poor fliers, such as moorhens, spotted crakes, partridges, pheasants, chukars.

The pylon design is one of the main factors related to bird mortality caused by electrocution. A number of studies (FERRER et al. 1991, HARNESS 2000, MANOSA 2001, GUYONNE et al. 2001, DEMERDZHIEV et al. 2009) show the interdependence between the electrocution of birds and the type of construction of the power poles. With Type 1 poles, proven to be of highest hazard, although the external adaptors are ducted under the horizontal beams of the pole, the upper adaptor-wire is mounted in such a way that a perching bird can easily come in contact with it. In the works of DEMERDZHIEV et al. (2009), this type of power poles is also identified as the most hazardous as it concentrates 54.3% of all electrocution victims. The power poles of Type 6 (circuit breakers), because of the location of their insulators, upward and parallel to the wires, are very convenient for perching, which increases the risk of contact between the bird and the wire. However, circuit breakers are rarely used on the power supply lines; otherwise their killing rate would have been even higher. The concrete power poles of Type 2 and the steel poles of Type 5, identified as dangerous for birds by STOYCHEV, KARAFEIZOV (2004) and DEMERDZHIEV et al. (2009), were confirmed as such in this study. In Spain, the power poles of similar types were also noted as dangerous to birds (FERRER et al. 1991, JANS, FERRER 1999,

GUYONNE *et al.* 2001). The results obtained on power poles of Type 3 and 4 confirmed the findings of the initial studies, which shows they are less dangerous to birds (DEMERDZHIEV *et al.* 2009).

The analysis of the environmental factors' impact on mortality of birds shows that various factors have different impact. Relief impacts the mortality rate of the various groups of birds in different ways. Raptors and storks are often electrocuted in elevated relief, as they prefer perching on poles located in uneven sites. Songbirds are killed by electrocution or collision with wires mostly on flat relief as they prefer open areas.

Habitat also has a considerable impact on mortality of birds. The victims of electrocution are mainly birds in open grasslands, vineyards, and orchards. In pastures and deserted lands, the mortality rate is high in diurnal raptors, songbirds and corvids that feed in these habitats. Storks, corvids and songbirds get killed mostly in arable lands. Birds get killed by collision mostly in vineyards, open grasslands and arable lands. Those victims are mainly songbirds and corvids. The power supply lines rarely cross forested areas where, owing to the availability of suitable perching substrate, these lines are rarely used by birds; hence the killing rate is lower in such habitat. Also, the presence of raptors or bird concentrations in the vicinity of the power lines may be a result of the landscape peculiarities (HUNTING 2002), including vegetation structure and composition, prey density, and perch availability. The risk of mortality caused by electrocution is considerably higher for species breeding in open habitats (e.g. wetlands, grasslands), since they provide less nesting places and natural perches (HAAS et al. 2005, LEHMAN et al. 2007).

Seasons have impact on the mortality of birds when the latter get in contact with the hazardous power supply network. Mortality rate peaks during migration because of the increased number of birds in the studied areas. Similar results were obtained in central Kazakhstan on comparing the number of victims in the migration and breeding period (LASCH et al. 2010). High mortality rate is also registered in the breeding period as most of the birds use the power supply facilities to perch and hunt, copulate, etc. In the migration and breeding periods, it is mainly raptors, corvids and storks that get electrocuted. During these periods, raptors and birds of Corvidae family show a high killing rate due to collision with wires. Songbirds have a high mortality rate due to both electrocution and collision with wires throughout the seasons studied. In the other studies most bird deaths are recorded in late summer, in the period of fledging or post-fledging (BEVANGER 1998, BAYLE 1999, MANVILLE 2005, LEHMAN *et al.* 2007, LASCH *et al.* 2010). However, migrating birds are exposed to a greater risk of collision in poor weather conditions that force them to fly at lower altitudes (especially at night). This is also valid for migrating birds that stop over near a power line. Unlike local birds, migratory birds are not aware of the landscape and the related obstacles.

Although an insignificant factor, the size of birds impacts their mortality along the power supply network. In general, the large birds are more affected by electrocution, because the conductors are too far apart and smaller birds cannot touch them simultaneously (JANSS, FERRER 1999). Birds of the size of a crow, big and medium sized raptors and storks are often electrocuted. Storks and small songbirds often die from collision with wires. Birds of the size of a pigeon get rarely killed.

#### **Conservation implementation**

A total of 535 poles of Type 2 were insulated within "Conservation of Imperial Eagle and Saker Falcon in key Natura 2000 sites in Bulgaria" LIFE07 NAT/BG/000068. The insulators were fitted on the hazardous poles in the territories of six Imperial Eagle pairs in the Sakar, Zapadna Strandzha, and Kamenski Bair SPAs. The examinations of the insulated poles confirmed the efficiency of the insulators, since no victims were found under the poles. In different countries the problem related to the hazardous power supply network is solved at different levels and through different approaches. In Germany, there is a prohibition on the construction of new "killer poles", and all existing power poles were agreed to be safeguarded by 2012. In the Netherlands, all low utility and medium voltage distribution lines are installed underground. Similar measures have been undertaken in other countries

#### References

- ADAMEC M. 2004. Birds and power lines: status in the Slovak Republic. – In: Chancellor, R. D. & B.-U. Meyburg (eds.): *Raptors Worldwide. Budapest: WWGBP & MME*: 417-421.
- ARHIPOV A. 2000. About death of birds on electric lines in Odesa region. *Berkut*, 9 (1 2)
- ARROYO B., E. FERREIRO AND V. GARZA 1998. Understanding the decline of Bonelli's Eagle *Hieraaetus fasciatus* in Central Spain. Pp: 291-304. In: Chancellor, R.D., Meyburg B.-U. & Ferrero, J.J. (Eds.). *Holarctic Birds of Prey*. ADENEX-WWGBP. (In Spanish)
- BAYLE P. 1999. Preventing birds of prey problems at transmission lines in Western Europe. – *Journal of Raptor Research*, 33: 43-48.

as well (Belgium, the United Kingdom, Norway, Denmark, and Germany). This has resulted in the complete elimination or a considerable reduction of the risk of electrocution in those countries. The biggest power supply company in the Czech Republic agreed to retrofit the power lines in the Special Protected Areas of the Natura 2000 network and other hotspots (SCHÜRENBERG *et al.* 2010). More than 50 000 medium voltage power poles were modified and safeguarded in Hungary (DEMETER 2004, HORVATH *et al.* 2011). In Spain, electrocutions decreased considerably since 1990, following the adoption of a mandatory regulation, which resulted in the substitution of 6560 dangerous pylons (LóPEZ-LÓPEZ *et al.* 2011).

Collision prevention measures applied in different countries include: route planning, underground cabling, replacement of overhead wires with underground lines, and line modification. These modifications reduce the risk of collision, keep birds away from the power line, and make the conductors more visible. Underground cabling is the best solution to electrocution and collision. However, since this is also the most expensive mitigation measure, it is applied mainly in the countries of Western Europe (JENKINS *et al.* 2010). Another possible method preventing bird collision is fitting coloured bird diverters on the power lines.

Acknowledgements: I would like to thank Prof. Dr. Zlatozar Boev, from the National Natural of History Museum, Bulgarian Academy of Sciences, who helped with the identification of some of the bird remains, as well as the volunteers Georgi Gerdjikov, Vanio Angelov, Dimitar Plachiiski, Georgi Georgiev, Kostadin Kocev, Kiril Metodiev, Vladimir Trifonov, Valentin Velev, Tatiana Veleva, Atanas Stoychev, Petar Kalaydjiev, Stoycho Stoychev, Nikolay Terziev, Volen Arkumarev, Tzeno Petrov, Dobromir Dobrev, and Vladimir Dobrev, who took part in the monitoring. Without their assistance this survey would not be possible.

- BEVANGER K. 1995. Estimates and population consequences of tetraonid mortality caused by collisions with high tension power lines in Norway. *J. Appl. Ecol.* **32**.
- BEVANGER K. 1998. Biological and conservation aspects of bird mortality caused by electricity power lines: a review. *Biological Conservation* **86** (1): 67-76.
- BEVANGER K.1994. Bird interactions with utility structures: Collision and electrocution, causes and mitigating measures. – *Ibis*. **136**.
- BIBBY C., M. JONES AND S. MARSDEN 1999. Expedition Field Techniques. *Bird Surveys* – Royal Geographical Society, London.
- BIRDLIFE INTERNATIONAL 2004. Birds in Europe: population estimates, trends and conservation status. Cambridge, UK. BirdLife International. – *BirdLife Conservation Series* 12.

- BIRDLIFE INTERNATIONAL 2008. Aquila heliaca. In: IUCN 2010. IUCN Red List of Threatened Species. Version 2010.1. <www.iucnredlist.org>. Downloaded on 12 March 2010.
- BONDEV Z. 1991. Flora in Bulgaria. Publishing House "Kliment Ohridsky", S., 184 p. (In Bulgarian)
- CARTRON J., R. CORONA, E. GUEVARA, R. HARNESS, P. FISHER, R. ESTRELLA AND G. HUERTA 2006. Bird electrocution and power poles in Northwestern Mexico: an overview. *Raptors conservation*, **7**.
- DEMERDZHIEV D., S. STOYCHEV, T. PETROV, I. ANGELOV, N. NEDYALKOV 2009. Impact of power lines on bird mortality in Southern Bulgaria. *Acta Zoologica Bulgarica*, **61**(2): 175-183.
- DEMERDZHIEV D. 2011. Eastern Imperial Eagle (Aquila heliaca heliaca Savigny, 1809) (ACCIPITRIDAE – AVES) in Bulgaria – distribution, biology, ecology, numbers, and conservation measures. – Synopsis of the Ph.D. thesis. BAS-NMNH, Sofia. (in Bulgarian)
- DEMETER I. 2004. Medium-voltage power lines and bird mortality in Hungary. MME BirdLife Hungary, Budapest, Hungary.
- FERRER M., F. HIRALDO 1991. Evaluations of management techniques for the Spanish Imperial Eagle. – Wildlife Society Bulletin, 19.
- FERRER M., M. DE LA RIVA, J. CASTROVIEJO 1991. Electrocutions of raptors on power lines in southwestern Spain. J. Field Ornithol. 62. GNF.
- FERRER M., G.F.E JANSS 1999. Birds and power lines: Collision, Electrocution and Breeding. – *Quercus*. 239 pp.
- FOWLER J., L. COHEN 1992. Statistics for ornithologists. 2nd edn. BTO, London.
- GERDZHIKOV G., D. DEMERDZHIEV 2009. Data on Bird Mortality in "Sakar" SPA (BG021), Caused by Hazardous Power Lines. – *Ecologia Balkanica* 1, 67-77.
- GOLEMANSKI V. (ed.) 2011. Red Data Book of the Republic of Bulgaria. Vol. 2. Fauna. Digital Edition, http://e-ecodb. bas.bg/rdb/en
- GONZÁLEZ L.M., A. MARGALIDA, S. MAÑOSA, R. SÁNCHEZ, J. ORIA, J. MOLINA, J. CALDERA, A. ARANDA AND L. PRADA 2007. Causes and spatio-temporal variations on non-natural mortality in the vulnerable Spanish Imperial Eagle *Aquila adalberti* during a recovery period. – *Oryx* **41**: 495-502.
- GUYONNE F., E. JANSS AND M. FERRER 1999a. Avian electrocution on power poles: European experiences. In: Ferrer, M., Janss, G.F. (Eds). – *Birds and Power Lines: Collision, Electrocution, and Breeding. Quercus*, Madrid, Spain.
- GUYONNE F., E. JANSS AND M. FERRER 1999b. Mitigation of raptor electrocution on steel power poles. – *Wildlife Society Bulletin* 27 (2).
- GUYONNE F., E. JANSS AND M. FERRER 2001. Avian electrocution mortality in relation to pole design and adjacent habitat in Spain. – *Bird Conservation International*, **11.**
- GUZMÁN J. J. CASTAÑO 1998. Electrocution of raptors on power lines in Sierra Morena Oriental and Campo de Montiel. – *Ardeola* **45**: 161-169 (In Spanish)
- HAAS D. 1980. Gefährdung unserer Großvögel durch Stromschlag – eine Dokumentation. – Ökol. Vögel, Sonderheft 2, 1980.
- HAAS D., M. NIPKOW, G. FIEDLER, R. SCHNEIDER, W. HAAS, B. SCHURENBERG 2003. Vogelschutz an Freileitungen: Tödliche Risiken für Vögel und was dagegen zu tun ist: ein internationales Kompendium, NABU. 2003.

- HARNESS R. 1998. Steel distribution poles environmental implications. D1 1-5. 1998 Rural Electric Power Conference, St. Louis, Missouri April 26-28. Institute of Electricity and Electronic Engineers, Inc., New York. (Paper No. 98 D1)
- HARNESS R. 2000. Raptor electrocutions and distribution pole types. North American Wood Pole Coalition October: 1-19.
- HARNESS R., S. GOMBOBAATAR AND R. YOSEF 2008. Mongolia Distribution Power Lines and Raptor Electrocutions. 2008 Proc. of the Rural Electric Power Conference. Institute of Electrical and Electronics Engineers, New York, N.Y., Catalog No. CFP08RUE-PRT. C1-1 – C1-6.
- HORVATH M., K. NAGY, I. DEMETER, A. KOVACS, J. BAGYURA, P. TOTH, S. SOLT AND G. HALMOS 2011. Birds and power lines in Hungary: Mitigation planning, monitoring and research. Presentation at International Conference on Power Lines and Bird Mortality in Europe, Budapest, Hungary.
- HUNTING K. 2002. A roadmap for PIER research on avian power line electrocution in California. California Energy Commission, California.
- JANSS G. 2000. Avian mortality from power lines: a morphologic approach of a speciesspecific mortality. *Biological Conservation*. **95**.
- JANSS G., M. FERRER 1999. Avian electrocution on power poles: European experiences. – *Quercus.* chapter 6.
- JENKINS A.R., J.J. SMALLIE, AND M. DIAMOND 2010. Avian collisions with power lines: a global review of causes and mitigation with a South African perspective. – *Bird Conservation International* **20**(3): 263 278.
- KABOUCHE B., J. BAYEUL, L. ZIMMERMANN AND P. BAYLE 2006. Bird mortality in aerial power lines: challenges and prospects in Provence –Alpes-Cote d'Azur. Report DIREN PACA – LPO PACA, Hyères. (In French)
- KARYAKIN I., M. NOVIKOVA 2006. The Steppe Eagle and power line in Western Kazakhstan. Is coexistence have any chance? – *Raptors conservation*, **6**.
- KARYAKIN I., T. BARABASHIN 2005. Dark holes in the raptor populations (electrocution of birds of prey on power lines in the western Betpak – Dala), Kazakhstan. – *Raptors conservation*, 4.
- KARYAKIN I.V. 2008. Lines-killers continue to harvest the mortal crop in Kazakhstan. *Raptors Conservation* **11**: 14-21.
- KARYAKIN I.V., L.M. NOVIKOVA, A.S. PAZHENKOV 2005. Electrocutions of birds of prey on power lines in the Aral Sea Area. – *Raptor Conservation*. 2.
- Kostadinova I., M. GRAMATIKOV (EDS) 2007. Special Protected Areas in Bulgaria. BSPB. Book 12, Sofia.
- KRUGER R., C.V. ROOYEN 2000. Evaluating the Risk existing Powerlines pose to large Raptors by utilising Risk Assessment Methodology: the Molopo Case Study. – *In: Chancellor, R. D. & B.-U. Meyburg (eds.): Raptors at Risk.* WWGBP & Hancock House.
- LASCH U., S. ZERBE, M. LENK 2010. Electrocution of raptors et power lines in Central Kazakhstan *Raptor Conservation*, 18.
- LEDGER J.A., H.J. ANNEGARN 1981. Electrocution hazards to the Cape vulture (*Gyps coprotheres*) in South Africa. – *Biological Conservation*, **20**
- LEHMAN R.N. 2001. Raptor electrocution on power lines: current issues and outlook. *Wildlife Society Bulletin*, **29** (3).
- LEHMAN R.N., P.L. KENNEDY, J.A. SAVIDGE 2007. The state of the art in raptor electrocution research: A global review. – *Biological Conservation*. **136**

- LÓPEZ-LÓPEZ P., M. FERRER, A. MADERO, E. CASADO AND M. McGRADY 2011. Solving man-induced large-scale conservation problems: the Spanish Imperial Eagle and power lines. – *PLoS ONE* 6: e17196.
- MANOSA S. 2001. Strategies to identify dangerous electricity pylons for birds. *Biodiversity and Conservation*, **10**: 1997-2012.
- MANVILLE A.M. 2005. Bird strikes and electrocutions at power lines, communication towers, and wind turbines: state of the art and state of the science-next steps toward mitigation. Pacific Southwest Research Station, Forest Service, U.S. Department of Agriculture. Albany, California, USA.
- MARKUS M. B. 1972. Mortality of vultures caused by electrocution. *Nature*. 238
- MASTINA A. I. 2005. The estimation and prediction of killed raptors by electrocutions on the power lines in the Nizhniy Novgorod District (forest and forest steppe zones of the center of the European part of Russia). *Raptors Conservation*, **2**.
- MASTINA A.I. 2008. Short review of techniques for the prevention of bird electrocution on overhead power lines. – *Raptors Conservation*, 11.
- MATSYNA A.I., E.L. MATSYNA 2011. Protection of birds on the power lines in Russia. Poster presented on International Conference on Power Lines and Bird Mortality in Europe, Budapest, Hungary.
- MEDZHIDOV R., M. PESTOV AND A. SALTIKOV 2005. Birds of prey and Powerlines – results of project in the Republic of Kalmykia, Russia. – *Raptors Conservation*, **2**.
- MOSEIKIN V.N. 2003. The operation and construction of fatal power lines continues in Russia and Kazakhstan. – Abstract. World Conference on Birds of Prey, Budapest, May 2003. 2003.
- PESTOV M.V. 2005. The problem of raptors electrocutions «raptors and powerlines» in Russia. *Raptors Conservation*, 4.
- REAL J., S. MAÑOSA 1997. Demography and conservation of western european Bonelli's Eagle *Hieraaetus fasciatus* populations. – *Biological Conservation* 79: 59–66.
- REAL J., S. MAÑOSA AND J. CODINA 1996. Estatus, demografía y conservación del Aguila perdicera (*Hieraaetus fasciatus*)

en el Mediterráneo. – In Muntaner, J. & Mayol, J. (eds) Biología y Conservación de las Rapaces Mediterráneas: Monografía no. 4., 83–89. Madrid: SEO.

- ROOYEN C. V. 2000. Raptor Mortality on powerlines in South Africa. – In: Chancellor, R. D. & B.-U. Meyburg (eds.): *Raptors at Risk.* WWGBP & Hancock House.
- RUBOLINI D., E. BASSI, G. BOGLIANI, P. GALEOTTI AND R. GARAVAGLIA 2001. Eagle Owl *Bubo bubo* and power line interactions in the Italian Alps. – *Bird Conservation International* **11**: 319–324.
- RUBOLINI D., M. GUSTIN, G. BOGLIANI, R. GARAVAGLIA 2005. Birds and powerlines in Italy: an assessment. *Bird Conserv. Int.* **15.**
- SCHÜRENBERG B., R. SCHNEIDER AND H. JERRENTRUP 2010. Implementation of recommendation No. 110/2004 on minimising adverse effects of above ground electricity transmission facilities (power lines) on birds. – Report by the NGOs to the 30th meeting of the Standing Committee of the Bern Convention, Strassbourg. T-PVS/Files (2010) 21. Council of Europe.
- SERGIO F., L. MARCHESI, P. PEDRINI, M. FERRER, V. PENTERIANI 2004. Electrocution alters the distribution and density of a top predator, the Eagle Owl *Bubo bubo. – J. Appl. Ecol.* **41**.
- SHAPIRO S., M. WILK, H. CHEN 1968. A comparative study of various tests of normality. *Journal of the American Statistical Association*, **63**: 1343–1372.
- STOYCHEV S., TZ. KARAFEIZOV 2004. Power line design and raptor protection in Bulgaria. – *In: Chancellor, R. D. & B.-U. Meyburg (eds.): Raptors Worldwide. Budapest:* WWGBP & MME: 443-451 p.
- STOYCHEV, S., D. DEMERDZHIEV, G. GERDZHIKOV, B. BORISOV 2008. The Birds of the Sakar Mountain. – RDU, Haskovo (In Bulgarian)
- TUCKER G., M. HEATH 1994. Birds in Europe: Their conservation status. BirdLife International. *BirdLife Conservation Series* **No 3**, Cambridge, UK, 1-600 pp.

Received: 07.04.2013 Accepted: 25.04.2014